



Photonics Beyond Boundary

Features

- No moving parts, best reliability
- Ultra fast switching speed
- Extremely stable latching mode
- Low power consumption
- Easy to route- all fibers on one end
- Exceptional durability and stability

Applications

- Optical switching
- Channel protection
- System monitoring
- Test & measurement
- Fiber optics sensing system
- High speed optics beam scanning





Product Description

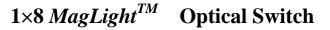
Primanex *MagLight* TM 1x8 optical switch is an all solid-state device without any moving parts. The switching of the optical signal is based on well-known Faraday Effect, and realized by using a patent protected non-mechanical configuration with solid-state all-crystal design which eliminates the need for mechanical movement. The microsecond fiber optic switch is designed to meet the most demanding switching requirements for reliability, durability, speed, and none-stopping high frequency switching.

Specifications

	4:	Para			
Item	Unit	Unidirectional	Bidirectional	Notes	
Wavelength Range	nm	1525 ~ 1565		Other wavelengths available	
Insertion Loss	dB	2.8 (Typ.); 3.2(Max.)	3.0 (Typ.); 3.5(Max.)	Add 0.9dB for high-power version	
PDL	dB	0.2 (Typ.); 0.3(Max.)			
Return Loss	dB	>40	>30		
Crosstalk	dB	>40 >35		Typical >50dB	
PMD	ps	<0.2			
Repeatability	dB	+/- 0.01			
Durability	Cycles	> 100 Billions			
Switching Speed	μs	200 ~ 400		Other speed optional	
Switching Type	N/A	Latching		Need power only during switching	
Operating Temperature	°C	- 5 ∼ 70			
Storage Temperature	°C	- 40 ∼ 85			
Maximum Optical Power	mW	5	Refer to hi-power version for higher power handling requirement		
Dimension(L×W×H)	mm	95×9			

^{*.} All the specifications are based on the devices without connectors, and guaranteed over the operating temperature range, wavelength range and all polarization states.

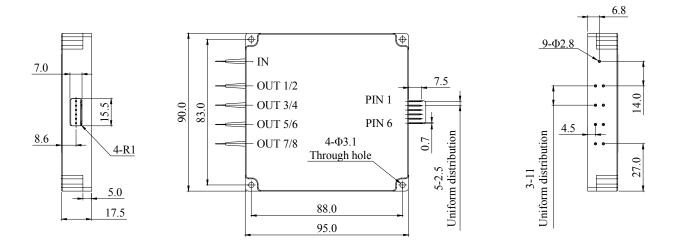
^{**.} Specifications are subject to change without notice.





Photonics Beyond Boundary

Dimensions Drawing (Unit: mm)



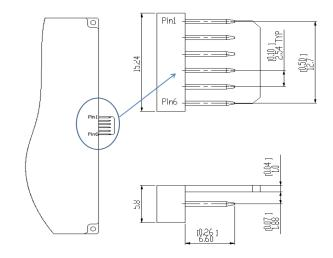
Electrical Connector Specifications

Vendor: Molex (P/N: 0022057068)

Housing: Natural nylon, UL 94V-O

Contact: Brass, 0.64 mm (.025") square

Plating: Tin



Port Mark & Pin Assignment

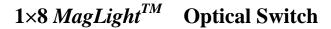
Ports & Pins	Assignment	Note	
IN	The optical input port	-	
OUT1, OUT2, OUT3, OUT4, OUT5,	The optical output port1, 2, 3, 4,		
OUT6, OUT7, OUT8	5, 6, 7, 8	-	
Pin 1	VCC	5V	
Pin 2	GND	-	
Pin 3	Ctrl 0	5V TTL	
Pin 4	Ctrl 1	5V TTL	
Pin 5	Ctrl 2	5V TTL	
Pin 6	NA	-	

Add: Rm#802, Bldg#57, Qingdao Optics Valley International Marine Information Port 396 Emei Rd, Qingdao Economics & Technology Development Zone, Shandong 266555, China.

Tel: +86-532-8695 9098 Fax: +86-532-8676 8589

Website: WWW.Primanex.com.cn

Email: Sales@primanex.com.cn





Photonics Beyond Boundary

Electrical Specifications

Parameter	Specification	Unit
Power Supply Voltage (VCC)	5 (+/-5%)	V
Inrush Current	< 700	mA
Claim Frequency	600	Hz

Pin Control Signal Corresponding to Switching Status:

Table1: Pin control signal corresponding to switching status for unidirectional and bidirectional switch

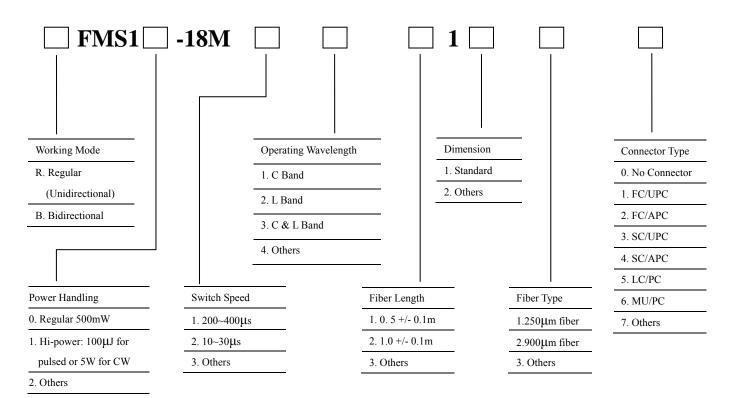
Switching	Ctrl 0	Ctrl 1	Ctrl 2	Optical Path	
State	e Ctri 0			Unidirectional	Bidirectional
0	0	0	0	$IN \rightarrow OUT1, OUT8 \rightarrow IN$	IN ↔ OUT1
1	0	0	1	$IN \rightarrow OUT2, OUT7 \rightarrow IN$	IN ↔ OUT2
2	0	1	0	$IN \rightarrow OUT3$, $OUT6 \rightarrow IN$	IN ↔ OUT3
3	0	1	1	$IN \rightarrow OUT4, OUT5 \rightarrow IN$	$IN \leftrightarrow OUT4$
4	1	0	0	$IN \rightarrow OUT5$, $OUT4 \rightarrow IN$	IN ↔ OUT5
5	1	0	1	$IN \rightarrow OUT6, OUT3 \rightarrow IN$	IN ↔ OUT6
6	1	1	0	$IN \rightarrow OUT7, OUT2 \rightarrow IN$	IN ↔ OUT7
7	1	1	1	$IN \rightarrow OUT8, OUT1 \rightarrow IN$	IN ↔ OUT8



1×8 MagLightTM Optical Switch

Photonics Beyond Boundary

Ordering Information (Example:RFMS10-18M1121120)



All statements, technical information and recommendations related to the products herein are based upon information believed to be reliable or accurate. However, the accuracy or completeness thereof is not guaranteed, and no responsibility is assumed for any inaccuracies. The user assumes all risks and liability whatsoever in connection with the use of a product or its application. Primanex reserves the right to change at any time without notices the design, specifications, function, fit or form of its products described herein, including withdrawal at any time of a product offered for sale herein. Primanex makes no representations that the products herein are free from any intellectual property claims of others. Please contact Primanex for more information. Primanex and the Primanex logo are trademarks of Primanex Corporation. Other trademarks are the property of their respective holders.